

Major Road:	MORRIS DR
Minor Road:	LUCAS AVE
Municipality:	District of Saanich
File Name:	Morris Dr and Lucas Ave - October 2023.xlsx
Location #:	TIN000993
Count ID:	2023072
Date:	October 19, 2023
Day-of-week:	Thursday

Intersection Type:	4-leg
Signalized:	No
Weather:	Rain in morning, partly cloudy, 15°

Vehicle Classification: Car, Trucks, Pedestrian, Bikes

Time of Day	Start	End	Duration
AM	07:30	09:30	02:00
MD	-	-	-
PM	14:00	18:00	04:00
Total	07:30	18:00	06:00

Notes

Comments

Thu Oct 19, 2023 Full Length (7:30 AM-9:30 AM, 2 PM-6 PM) All Classes (Motorcycles, Lights, Single-Unit Trucks, Articulated Trucks, Buses, Pedestrians, Bicycles on Road, Bicycles on Crosswalk)



McElhanney

Provided by: McElhanney Kamloops 710 Laval Crescent, Kamloops, BC, V2C5P3, CA

All Movements

ID: 1123786, Location: 48.479062, -123.367425, Site Code: TIN000993

Leg	Lucas .	Ave					Lucas A	ve				Morris	Dr					Morris	Dr					
Direction	Eastbo	und					Westbo					Northbo	ound					Southb	ound					
Time	L	Т	R	U	Арр	Ped*	L	Т	R U	Арр	Ped*	L	Т	R	U	Арр	Ped*	L	Т	R	U	Арр	Ped*	Int
2023-10-19 7:30AM	0	7	5	0	12	0	2	1	0 0	3	2	0	0	10	0	10	1	0	5	0	0	5	4	30
7:45AM	0	11	3	0	14	0	11	0	0 0	11	3	1	2	16	0	19	3	0	7	2	0	9	1	53
Hourly Total	0	18	8	0	26	0	13	1	0 0	14	5	1	2	26	0	29	4	0	12	2	0	14	5	83
8:00AM	0	27	2	0	29	0	9	7	0 0	16	11	2	1	37	0	40	12	0	5	1	0	6	0	91
8:15AM	2	44	9	0	55	0	52	22	0 0	74	29	0	1	60	0	61	10	0	3	3	0	6	0	196
8:30AM	7	20	10	0	37	0	33	13	0 0	46	39	1	6	34	0	41	16	0	2	1	0	3	0	127
8:45AM	0	6	3	0	9	0	22	17	0 0	39	10	4	6	16	0	26	10	0	7	3	0	10	0	84
Hourly Total	9	97	24	0	130	0	116	59	0 0	175	89	7	14	147	0	168	48	0	17	8	0	25	0	498
9:00AM	0	2	2	0	4	0	12	6	0 0	18	2	0	2	8	0	10	2	0	2	1	0	3	0	35
9:15AM	1	4	1	0	6	0	2	1	0 0	3	1	1	1	4	0	6	4	0	2	1	0	3	0	18
Hourly Total	1	6		0	10	0	14	7	0 0	21	3		3	12	0	16	6		4	2	0	6	0	53
2:00PM	2	3	1		6	0	5	6	0 0	11	0	2	2	7	0	11	0	1	2	3	0	6	0	34
2:15PM	2	8	3	0	13	3	5	2	1 0	8	7	2	6	10	0	18	8	0	2	1	0	3	0	42
2:30PM	3	3	4	0	10	2	10	8	0 0	18	30	2	2	8	0	10	24	0	4	3	0	7	0	47
2:45PM	5	8	1		10	1	8	3	1 0	10	5		3	23	0	26	5	0	5	2	0	7	0	59
Hourly Total	12	22	9		43	6	28	19	2 0	49	42	6	13	48	0	67	37	1	13	9	0	23	0	182
3:00PM	12	11	2		45	0	9		0 0	49	42		3	25	0	31	11	1	4	9 1	0	 6	1	65
3:15PM	3	11	1	0	14	0	38	9	0 0	47	10	5	4	25	0	34	10	0	3	1	0	4	1	104
3:30PM	2	9	2		13	1	36	34	0 0	70	6	5	5	15	0	25	5	0	5	3	0	8	4	116
3:45PM	2		2		4	0	27		1 0	32	3	2	3	15	0	17	3	1				6	2	59
		4 39	5		4 50	1		4 52										2	4	1			2	344
Hourly Total	6						110		1 0	163	28	15	15	77	0	107	29		16	6	0	24		
4:00PM	0	5	4	0	9	0	12	6	1 0	19	1	1	4	12	0	17	4	0	3	0	0	3	2	48
4:15PM	2	2	1	0	5	0	13	4	0 0	17	4	5	4	17	0	26	4	0	3	1	0	4	1	52
4:30PM	0	8	0	0	8	0	22	9	0 0	31	1	3	4	17	0	24	11	0	1	0	0	1	0	64
4:45PM	1	5	6	0	12	1	25	13	1 0	39	5	8	3	16	0	27	2	1	5	0	0	6	1	84
Hourly Total	3	20	11	0	34	1	72	32	2 0		11	17	15	62	0	94	21	1	12	1		14	4	248
5:00PM	2	2	5	0	9	3	21	8	0 0	29	1	8	7	9	0	24	7	0	5	0	0	5	3	67
5:15PM	2	3	6	0	11	4	16	8	0 0	24	4	3	2	17	0	22	8	0	0	2	0	2	5	59
5:30PM	2	1	2		5	1	18	7	0 0	25	1	2	2	13	0	17	1	0	1	1		2	3	49
5:45PM	1	4	2	0	7	1	7	2	0 0	9	5	7	4	10	0	21	2	0	4	0	0	4	4	41
Hourly Total	7	10	15	0	32	9	62	25	0 0	87	11	20	15	49	0	84	18	0	10	3	0	13	15	216
Total	38	212	75	0	325	17	415	195	5 0	615	189	67	77	421	0	565	163	4	84	31	0	119	31	1624
% Approach	11.7%	65.2%	23.1%	0%	-	-	67.5% 3	31.7%	0.8% 0%	-	-	11.9%	13.6%	74.5% ()%	-	-	3.4%	70.6% 2	26.1% ()%	-	-	
% Total	2.3%	13.1%	4.6%	0%2	20.0%	-	25.6%	12.0%	0.3% 0%	37.9%	-	4.1%	4.7%	25.9% ()%3	84.8%	-	0.2%	5.2%	1.9% ()%	7.3%	-	-
Motorcycles	1	1	0	0	2	-	0	1	0 0	1	-	0	0	0	0	0	-	0	1	1	0	2	-	5
% Motorcycles	2.6%	0.5%	0% (0%	0.6%	-	0%	0.5%	0% 0%	0.2%	-	0%	0%	0% ()%	0%	-	0%	1.2%	3.2% ()%	1.7%	-	0.3%
Lights	36	186	65	0	287	-	407	170	4 0	581	-	56	76	412	0	544	-	4	79	29	0	112	-	1524
% Lights	94.7%	87.7% 8	36.7% (0% 8	38.3%	-	98.1%	37.2%	80.0% 0%	94.5%	-	83.6%	98.7% 9	97.9% ()% 9	6.3%	-	100% 9	94.0% 9	93.5% ()% 9	4.1%	-	93.8%
Single-Unit Trucks	0	3	0	0	3	-	3	1	0 0	4	-	0	0	2	0	2	-	0	0	1	0	1	-	10
% Single-Unit Trucks	0%	1.4%	0%	0%	0.9%	-	0.7%	0.5%	0% 0%	0.7%	-	0%	0%	0.5% ()%	0.4%	-	0%	0%	3.2% ()%	0.8%	-	0.6%
Articulated Trucks	0	0	1	0	1	-	0	0	0 0	0	-	0	0	0	0	0	-	0	0	0	0	0	-	1
% Articulated Trucks	0%	0%	1.3%	0%	0.3%	-	0%	0%	0% 0%	0%	-	0%	0%	0% ()%	0%	-	0%	0%	0% ()%	0%	-	0.1%
Buses	0	5	0	0	5	-	5	3	0 0	8	-	0	0	3	0	3	-	0	1	0	0	1	-	17
% Buses	0%	2.4%	0%	0%	1.5%	-	1.2%	1.5%	0% 0%	1.3%	-	0%	0%	0.7% ()%	0.5%	-	0%	1.2%	0% ()%	0.8%	-	1.0%
Bicycles on Road	1	17	9	0	27	-	0	20	1 0	21	-	11	1	4	0	16	-	0	3	0	0	3	-	67
% Bicycles on Road	2.6%	8.0%	12.0%	0%	8.3%	-	0%	10.3%	20.0% 0%	3.4%	-	16.4%	1.3%	1.0% ()%	2.8%	-	0%	3.6%	0% ()%	2.5%	-	4.1%
Pedestrians	-	-	-	-	-	17	-	-		-	184	-	-	-	-	-	147	-	-	-	-	-	30	
% Pedestrians	-	-	-	-	- 1	100%	-	-		-	97.4%	-	-	-	-	-	90.2%	-	-	-	-	- 9	6.8%	
Bicycles on Crosswalk	-	-	-	-	-	0	-	-			5	-	-	-	-	-	16	-	-	-	-	-	1	
% Bicycles on Crosswalk	-	-	-	-	-	0%	-	-		-	2.6%	-	-	-	-	-	9.8%	-	-	-	-	-	3.2%	
	ļ						l																	

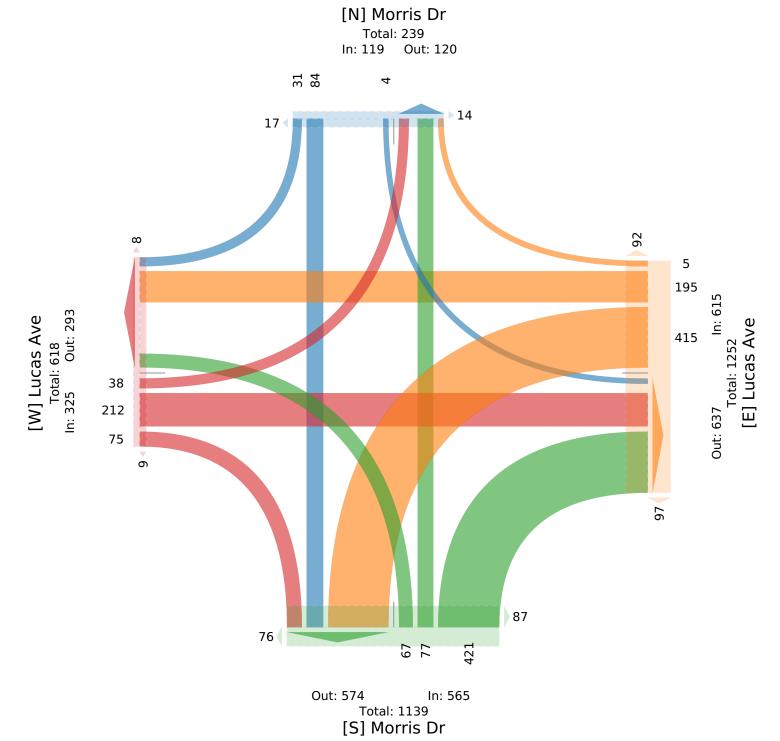
*Pedestrians and Bicycles on Crosswalk. L: Left, R: Right, T: Thru, U: U-Turn

Thu Oct 19, 2023 Full Length (7:30 AM-9:30 AM, 2 PM-6 PM) All Classes (Motorcycles, Lights, Single-Unit Trucks, Articulated Trucks, Buses, Pedestrians, Bicycles on Road, Bicycles on Crosswalk) All Movements ID: 1123786, Location: 48.479062, -123.367425, Site Code: TIN000993





Provided by: McElhanney Kamloops 710 Laval Crescent, Kamloops, BC, V2C5P3, CA



Thu Oct 19, 2023 AM Peak (8 AM - 9 AM) - Overall Peak Hour All Classes (Motorcycles, Lights, Single-Unit Trucks, Articulated Trucks, Buses, Pedestrians, Bicycles on Road, Bicycles on Crosswalk) All Movements ID: 1123786, Location: 48.479062, -123.367425, Site Code: TIN000993



McElhanney

Provided by: McElhanney Kamloops 710 Laval Crescent, Kamloops, BC, V2C5P3, CA

| Lucus. | Ave | | | | | Lucas A | Ave | |
 |
 | | Morris
 | Dr | | | |
 | Mor
 | rtis Dr | | | |
 | |
|--------|---|--|---|--|--|---|---|---
--
---|---|--
--
--|---|--|---|---

--|--|---
--|---|---|---|
| Eastbo | und | | | | | Westbo | und | |
 |
 | | Northt
 | ound | | | |
 | Sou
 | thbound | 1 | | |
 | |
| L | Т | R | U | App I | ed* | L | Т | R | U
 | Арр
 | Ped* | L
 | Т | R | U | Арр | Ped*
 | L
 | Т | R | U | App P | 'ed*
 | Int |
| 0 | 27 | 2 | 0 | 29 | 0 | 9 | 7 | 0 | 0
 | 16
 | 11 | 2
 | 1 | 37 | 0 | 40 | 12
 | 0
 | 5 | 1 | 0 | 6 | 0
 | 91 |
| 2 | 44 | 9 | 0 | 55 | 0 | 52 | 22 | 0 | 0
 | 74
 | 29 | 0
 | 1 | 60 | 0 | 61 | 10
 | 0
 | 3 | 3 | 0 | 6 | 0
 | 196 |
| 7 | 20 | 10 | 0 | 37 | 0 | 33 | 13 | 0 | 0
 | 46
 | 39 | 1
 | 6 | 34 | 0 | 41 | 16
 | 0
 | 2 | 1 | 0 | 3 | 0
 | 127 |
| 0 | 6 | 3 | 0 | 9 | 0 | 22 | 17 | 0 | 0
 | 39
 | 10 | 4
 | 6 | 16 | 0 | 26 | 10
 | 0
 | 7 | 3 | 0 | 10 | 0
 | 84 |
| 9 | 97 | 24 | 0 | 130 | 0 | 116 | 59 | 0 | 0
 | 175
 | 89 | 7
 | 14 | 147 | 0 | 168 | 48
 | 0
 | 17 | 8 | 0 | 25 | 0
 | 498 |
| 6.9% | 74.6% | 18.5% | 0% | - | - | 66.3% | 33.7% | 0% 0 | %
 | -
 | - | 4.2%
 | 8.3% | 87.5% | 0% | - | -
 | 0%
 | 68.0% | 32.0% | 0% | - | -
 | - |
| 1.8% | 19.5% | 4.8% | 0% | 26.1% | - | 23.3% | 11.8% | 0% 0 | % 3
 | 5.1%
 | - | 1.4%
 | 2.8% | 29.5% | 0%3 | 33.7% | -
 | 0%
 | 3.4% | 1.6% | 0% | 5.0% | -
 | - |
| 0.321 | 0.535 | 0.607 | - | 0.578 | - | 0.558 | 0.631 | - | - (
 | 0.579
 | - | 0.438
 | 0.542 | 0.613 | - | 0.684 | -
 | -
 | 0.536 | 0.667 | - | 0.575 | -
 | 0.628 |
| 0 | 0 | 0 | 0 | 0 | - | 0 | 0 | 0 | 0
 | 0
 | - | 0
 | 0 | 0 | 0 | 0 | -
 | 0
 | 0 | 0 | 0 | 0 | -
 | 0 |
| 0% | 0% | 0% | 0% | 0% | - | 0% | 0% | 0% 0 | %
 | 0%
 | - | 0%
 | 0% | 0% | 0% | 0% | -
 | 0%
 | 0% | 0% | 0% | 0% | -
 | 0% |
| 9 | 90 | 17 | 0 | 116 | - | 114 | 53 | 0 | 0
 | 167
 | - | 7
 | 13 | 144 | 0 | 164 | -
 | 0
 | 15 | 8 | 0 | 23 | -
 | 470 |
| 100% | 92.8% | 70.8% | 0% | 89.2% | - | 98.3% | 89.8% | 0% 0 | % 9
 | 5.4%
 | - | 100%
 | 92.9% | 98.0% | 0% 9 | 97.6% | -
 | 0%
 | 88.2% | 100% | 0% 9 | 92.0% | -
 | 94.4% |
| 0 | 1 | 0 | 0 | 1 | - | 0 | 0 | 0 | 0
 | 0
 | - | 0
 | 0 | 0 | 0 | 0 | -
 | 0
 | 0 | 0 | 0 | 0 | -
 | 1 |
| 0% | 1.0% | 0% | 0% | 0.8% | - | 0% | 0% | 0% 0 | %
 | 0%
 | - | 0%
 | 0% | 0% | 0% | 0% | -
 | 0%
 | 0% | 0% | 0% | 0% | -
 | 0.2% |
| 0 | 0 | 0 | 0 | 0 | - | 0 | 0 | 0 | 0
 | 0
 | - | 0
 | 0 | 0 | 0 | 0 | -
 | 0
 | 0 | 0 | 0 | 0 | -
 | 0 |
| 0% | 0% | 0% | 0% | 0% | - | 0% | 0% | 0% 0 | %
 | 0%
 | - | 0%
 | 0% | 0% | 0% | 0% | -
 | 0%
 | 0% | 0% | 0% | 0% | -
 | 0% |
| 0 | 1 | 0 | 0 | 1 | - | 2 | 0 | 0 | 0
 | 2
 | - | 0
 | 0 | 3 | 0 | 3 | -
 | 0
 | 0 | 0 | 0 | 0 | -
 | 6 |
| 0% | 1.0% | 0% | 0% | 0.8% | - | 1.7% | 0% | 0% 0 | %
 | 1.1%
 | - | 0%
 | 0% | 2.0% | 0% | 1.8% | -
 | 0%
 | 0% | 0% | 0% | 0% | -
 | 1.2% |
| 0 | 5 | 7 | 0 | 12 | - | 0 | 6 | 0 | 0
 | 6
 | - | 0
 | 1 | 0 | 0 | 1 | -
 | 0
 | 2 | 0 | 0 | 2 | -
 | 21 |
| 0% | 5.2% | 29.2% | 0% | 9.2% | - | 0% | 10.2% | 0% 0 | %
 | 3.4%
 | - | 0%
 | 7.1% | 0% | 0% | 0.6% | -
 | 0%
 | 11.8% | 0% | 0% | 8.0% | -
 | 4.2% |
| - | - | - | - | - | 0 | - | - | - | -
 | -
 | 85 | -
 | - | - | - | - | 40
 | -
 | - | - | - | - | 0
 | |
| - | - | - | - | - | - | - | - | - | -
 | - !
 | 95.5% | -
 | - | - | - | - | 83.3%
 | -
 | - | - | - | - | -
 | - |
| - | - | - | - | - | 0 | - | - | - | -
 | -
 | 4 | -
 | - | - | - | - | 8
 | -
 | - | - | - | - | 0
 | |
| - | - | - | - | - | - | - | - | - | -
 | -
 | 4.5% | -
 | - | - | - | - | 16.7%
 | -
 | - | - | - | - | -
 | - |
| | L
0
2
7
0
9
6.9%
1.8%
0.321
0
0%
9
100%
9
100%
0
0
0%
0
0%
0
0%
0 | 0 27 2 44 7 20 0 6 9 97 6.9% 74.6% 1.8% 19.5% 0.321 0.535 0 0 0% 9% 100% 92.8% 0 1 0% 1.0% 0% 1.0% 0% 1.0% 0% 5.2% 0% 5.2% 0% 5.2% 0% 5.2% 0% 5.2% 0% 5.2% | I T R 0 27 2 2 44 9 7 20 10 0 6.9 7 24 6.9% 74.6% 18.5% 1.8% 19.5% 4.8% 0.321 0.535 0.607 0 0 0 0% 0% 0% 0 0 0 0% 90 17 100% 92.8% 70.8% 0 1 0 0% 1.0% 0% 0 1 0 0% 0% 0% 0% 1.0% 0% 0% 0% 0% 0% 1.0% 0% 0% 1.0% 0% 0% 1.0% 0% 0% 5.2% 29.2% 1 - - 0% 5.2% 29.2% | L T R U 0 27 2 0 2 44 9 0 7 20 10 0 0 6.9% 74.6% 18.5% 0% 6.9% 74.6% 18.5% 0% 1.8% 19.5% 4.8% 0% 0.321 0.535 0.607 - 0 0 0 0 0 0% 0% 0% 0% 0% 0 0 0 0 0 0% 9 90 17 0 0% 9 90 17 0 0% 9 90 17 0 0% 1.0% 0% 0% 0% 0% 1.0% 0% 0% 0% 0% 0 1.0% 0% 0% 0% 1.0% 0% 0% 0% 0% | LTRUApp22720292449055720100370630979972401306.9%74.6%18.5%0%6.91.8%9.5%4.8%0%26.1%0.3210.5350.607 $-$ 0.57800000000100116100%90170116100%90170116100%901701160100100100100100100%1.0%0%0%0%0%1.0%0%0%120%5.2% $2.2.%$ 0%9.2%10 $ -$ 0%5.2% $2.2.%$ 0%9.2%10 $ -$ 0%5.2% $2.2.%$ 0%9.2%10 $ -$ 05.2% $2.2.%$ 0%9.2%10 $ -$ 05.2% $2.2.%$ $ -$ 11 $ -$ 12 $ -$ 13 $ -$ | LTRUAppPed*0272029024490550720100370063090997240130099724013006.9%74.6%18.5% \vee 26.1%-1.8%19.5%4.8% \vee 26.1%-0.3210.5350.607 $-$ 0.578-000000099017010-100%92.8%70.8% \vee 96-01001-01001-0%1.0%0% \vee 98%-0%1.0%0% \vee 98%-0%1.0%0% \vee 98%-0%1.0%0% \vee 98%-0%5.2% 29.2% \vee 92.% \vee 0% 5.2% 29.2% \vee \bullet \bullet 0% $ -$ 0% 5.2% 29.2% \vee \bullet \bullet 0% $ -$ 0% 5.2% $ -$ 0% $ -$ 0 | ITRUAppPed*0272029024490550720100370063090972401300974013001166.9%74.6%18.5%0%-66.3%1.8%19.5%4.8%0%2.57800.3210.5350.60-0.5780.5800.5350.6000000.5350.6000000000116100%9.0%0%0%98.3%0100 | Image: height series 1 1 2 2 0 29 0 29 7 2 44 9 0 55 0 52 22 7 20 10 0 37 0 33 13 0 6 3 0 9 0 37 0 33 13 0 6 3 0 9 0 37 0 33 13 0 6 3 0 9 0 130 0 16 59 6.9% 74.6% 18.5% 0% -5.78 0 66.3% 33.7% 1.8% 19.5% 4.8% 0% 26.78 0.558 0.558 0.558 0.321 0.535 0.607 $ 0.578$ $-$ 0 0 0 0 0 0 0 0 0 0 0 0 0 0 0 0 | L T R U App Ped** L T R 0 27 2 0 29 0 9 7 0 2 44 9 0 55 0 52 22 0 7 20 10 0 37 0 33 13 0 0 6 3 0 97 24 0 30 0 33 13 0 9 97 24 0 130 0 116 59 0 6.9% 74.6% 18.5% \vee \sim 66.3% 3.7% \vee 0 1.8% 19.5% 4.8% \vee \sim 578 0 533 1.8% \vee 0 0 </td <td>L T R U App Ped* L T R U 0 27 2 0 29 0 9 7 0 0 2 44 9 0 55 0 52 22 0 0 7 20 10 0 37 0 33 13 0 0 9 7 20 10 0 37 0 33 13 0 0 9 7 20 10 0 37 0 33 13 0 0 9 97 24 0 130 0 116 59 0 0 188 19.5% 4.8% 55.4% 56.4% 33.7% 0% 56 1.381 19.5% 4.8% 55.7% 6.33 3.7% 0% 56 0.321 0.535 0.607 7 0.578 6.4 0.631 - 67 0 0.7 0.7 0.578 <</td> <td>LTRUAppPed*LTRUApp02720290970016244905505222007472010037033130046063097033130046063090022170037997240130011659001756.9%74.6%18.5%0%26.1%-66.3%33.7%0%0%1756.9%74.6%18.5%0%26.1%-66.3%33.7%0%0%1756.9%74.6%18.5%0%26.1%-66.3%33.7%0%0%1756.9%74.6%18.5%0%26.1%-66.3%33.7%0%0%1756.3210.5350.607-0.578-63.3%1.8%0%0%0%0%0.3210.5350.607-0.578-60%<</td> <td>LTRUAppPed*LTRUAppPed*027202909700101124490550522200742972010037033130046390630972401300110037033130015599724013001165900155896.9%74.6%18.5%%-66.3%33.7%0%0%0%61.8%19.5%4.8%%5.78-66.3%33.7%0%0%5.7%60.3210.5350.607-6.578-0.631-00060000000000000000000000000000170116-114530000001001-000000001001-0%0%0%0%0%0%0%0%<!--</td--><td>L T R U App Ped* L T R U App Ped* L 0 27 2 0 29 0 9 7 0 0 16 11 2 2 44 9 0 55 0 52 22 0 0 74 29 0 7 20 10 0 37 0 33 13 0 0 46 39 11 0 6 3 0 97 24 0 130 0 116 59 0 0 33 70 0 0 39 10 42% 1.8% 74.6% 18.5% $\%$ 55.78 0 18.8 35.76 ∞ 53.74 ∞ 42% 14% 0.321 0.535 0.607 2.578 ∞ 0.538 0.631 0.579 ∞<td>L T R U App Ped* L T 0 27 2 0 29 0 97 0 10 1 2 1 2 44 9 0 37 0 33 13 0 0 46 39 1 66 0 6 3 0 97 24 0 130 0 116 59 0 0 175 89 7 14 6.9% 74.6% 18.5% 56.3% 33.7% 0% 0 14 6.3% 0.54 1.4% 9.3% 0.54 1.4% 0.54 0.54 0.53 0.631 T<</td> 1.4% 0.4% 0.54 0.54 0.53 0.631 <</td><td>L T R U App Ped* L T R U App Q <</td><td>L T R U App Ped* L T R U 0 27 2 0 29 0 16 11 2 1 37 0 2 44 9 0 55 0 52 22 0 0 74 29 0 16 34 0 0 6 3 0 9 0 130 0 116 59 0 0 39 10 4 6 16 0 6.9% 74.6% 18.5% 0% - 66.3% 3.7% % 55.4 6.4 3.9% 7.578 4.2% 8.3% 8.5% % 3.5% 1.4 14 14 0 0.321 0.55 0.67 - 0.578 0.61 - 0.70 0.438 0.542 0.613 <</td><td>L T R U App Ped* L C I S U App Ped* L C D <thd< th=""> <thd< th=""> <thd< th=""> <!--</td--><td>L T R U App Ped* L T R U App Ped* L T R U App Ped* 0 27 2 0 29 0 29 0 9 7 0 0 16 11 2 1 37 0 40 12 2 44 9 0 55 0 52 22 0 74 29 0 1 6 34 0 41 16 0 6 3 0 37 0 33 13 0 0 46 39 1 6 34 0 41 16 9 97 24 0 130 0 116 59 0 0 7.5 89 7.4 4.8 8.3% 8.3% 8.5% 8.5% 8.5% 8.5% 8.5% 8.5% 8.5% 8.5% 8.5% 8.5% 8.5% 8.5% 8.5% 8.5% 8.5% 8.5% 9.5% 9.5%<td>L T R U App Ped* L I Signal I <thi< th=""> I <</thi<></td><td>I T R U App Pede* I T R U App Ped* I T Q <</td><td>L T R U App Ped* L T R U App Ped* L T R U App 0 27 2 0 29 0 9 7 0 16 11 2 1 37 0 40 12 0 5 2 44 9 0 55 0 52 22 0 0 46 39 1 60 34 0 41 16 0 2 17 3 7 20 10 0 37 0 33 13 0 0 46 39 1 6 34 0 41 16 0 2 17 8 9 7 24 0 130 0 116 59 0 17 89 7 14 147 0 168 48 0 17 8 6.9% 74.6% 18.5% 0% - 66.3% 33.7% 1% 5 5 6 14 2.8% 2.8% 2.5% 0% - 0 0 0 0 0 0 0 0<td>L T R U App Pede* L T R U App Pede* L T R U 0 27 2 0 29 0 9 7 0 16 11 2 1 37 0 40 12 0 5 1 0 2 44 9 0 55 0 52 22 0 7 46 39 1 6 34 0 41 0 0 3 3 0 7 20 0 0 33 13 0 0 46 39 1 6 34 0 41 16 0 0 7 3 0 6.99 97 24 0 130 0 115 69 7 44 3 0 167 7 42% 8.3% 7.5% 168 48 0 17 8 0 1.95% 4.6% 155% 0.0 11.8 0.5%</td><td>L T R U App Ped* L T R U App P P R U App P 0 6 7 130 130 130</td><td>L T R U App Ped* L T R U App Ped* C</td></td></td></thd<></thd<></thd<></td></td> | L T R U App Ped* L T R U 0 27 2 0 29 0 9 7 0 0 2 44 9 0 55 0 52 22 0 0 7 20 10 0 37 0 33 13 0 0 9 7 20 10 0 37 0 33 13 0 0 9 7 20 10 0 37 0 33 13 0 0 9 97 24 0 130 0 116 59 0 0 188 19.5% 4.8% 55.4% 56.4% 33.7% 0% 56 1.381 19.5% 4.8% 55.7% 6.33 3.7% 0% 56 0.321 0.535 0.607 7 0.578 6.4 0.631 - 67 0 0.7 0.7 0.578 < | LTRUAppPed*LTRUApp02720290970016244905505222007472010037033130046063097033130046063090022170037997240130011659001756.9%74.6%18.5%0%26.1%-66.3%33.7%0%0%1756.9%74.6%18.5%0%26.1%-66.3%33.7%0%0%1756.9%74.6%18.5%0%26.1%-66.3%33.7%0%0%1756.9%74.6%18.5%0%26.1%-66.3%33.7%0%0%1756.3210.5350.607-0.578-63.3%1.8%0%0%0%0%0.3210.5350.607-0.578-60%< | LTRUAppPed*LTRUAppPed*027202909700101124490550522200742972010037033130046390630972401300110037033130015599724013001165900155896.9%74.6%18.5%%-66.3%33.7%0%0%0%61.8%19.5%4.8%%5.78-66.3%33.7%0%0%5.7%60.3210.5350.607-6.578-0.631-00060000000000000000000000000000170116-114530000001001-000000001001-0%0%0%0%0%0%0%0% </td <td>L T R U App Ped* L T R U App Ped* L 0 27 2 0 29 0 9 7 0 0 16 11 2 2 44 9 0 55 0 52 22 0 0 74 29 0 7 20 10 0 37 0 33 13 0 0 46 39 11 0 6 3 0 97 24 0 130 0 116 59 0 0 33 70 0 0 39 10 42% 1.8% 74.6% 18.5% $\%$ 55.78 0 18.8 35.76 ∞ 53.74 ∞ 42% 14% 0.321 0.535 0.607 2.578 ∞ 0.538 0.631 0.579 ∞<td>L T R U App Ped* L T 0 27 2 0 29 0 97 0 10 1 2 1 2 44 9 0 37 0 33 13 0 0 46 39 1 66 0 6 3 0 97 24 0 130 0 116 59 0 0 175 89 7 14 6.9% 74.6% 18.5% 56.3% 33.7% 0% 0 14 6.3% 0.54 1.4% 9.3% 0.54 1.4% 0.54 0.54 0.53 0.631 T<</td> 1.4% 0.4% 0.54 0.54 0.53 0.631 <</td> <td>L T R U App Ped* L T R U App Q <</td> <td>L T R U App Ped* L T R U 0 27 2 0 29 0 16 11 2 1 37 0 2 44 9 0 55 0 52 22 0 0 74 29 0 16 34 0 0 6 3 0 9 0 130 0 116 59 0 0 39 10 4 6 16 0 6.9% 74.6% 18.5% 0% - 66.3% 3.7% % 55.4 6.4 3.9% 7.578 4.2% 8.3% 8.5% % 3.5% 1.4 14 14 0 0.321 0.55 0.67 - 0.578 0.61 - 0.70 0.438 0.542 0.613 <</td> <td>L T R U App Ped* L C I S U App Ped* L C D <thd< th=""> <thd< th=""> <thd< th=""> <!--</td--><td>L T R U App Ped* L T R U App Ped* L T R U App Ped* 0 27 2 0 29 0 29 0 9 7 0 0 16 11 2 1 37 0 40 12 2 44 9 0 55 0 52 22 0 74 29 0 1 6 34 0 41 16 0 6 3 0 37 0 33 13 0 0 46 39 1 6 34 0 41 16 9 97 24 0 130 0 116 59 0 0 7.5 89 7.4 4.8 8.3% 8.3% 8.5% 8.5% 8.5% 8.5% 8.5% 8.5% 8.5% 8.5% 8.5% 8.5% 8.5% 8.5% 8.5% 8.5% 8.5% 8.5% 9.5% 9.5%<td>L T R U App Ped* L I Signal I <thi< th=""> I <</thi<></td><td>I T R U App Pede* I T R U App Ped* I T Q <</td><td>L T R U App Ped* L T R U App Ped* L T R U App 0 27 2 0 29 0 9 7 0 16 11 2 1 37 0 40 12 0 5 2 44 9 0 55 0 52 22 0 0 46 39 1 60 34 0 41 16 0 2 17 3 7 20 10 0 37 0 33 13 0 0 46 39 1 6 34 0 41 16 0 2 17 8 9 7 24 0 130 0 116 59 0 17 89 7 14 147 0 168 48 0 17 8 6.9% 74.6% 18.5% 0% - 66.3% 33.7% 1% 5 5 6 14 2.8% 2.8% 2.5% 0% - 0 0 0 0 0 0 0 0<td>L T R U App Pede* L T R U App Pede* L T R U 0 27 2 0 29 0 9 7 0 16 11 2 1 37 0 40 12 0 5 1 0 2 44 9 0 55 0 52 22 0 7 46 39 1 6 34 0 41 0 0 3 3 0 7 20 0 0 33 13 0 0 46 39 1 6 34 0 41 16 0 0 7 3 0 6.99 97 24 0 130 0 115 69 7 44 3 0 167 7 42% 8.3% 7.5% 168 48 0 17 8 0 1.95% 4.6% 155% 0.0 11.8 0.5%</td><td>L T R U App Ped* L T R U App P P R U App P 0 6 7 130 130 130</td><td>L T R U App Ped* L T R U App Ped* C</td></td></td></thd<></thd<></thd<></td> | L T R U App Ped* L T R U App Ped* L 0 27 2 0 29 0 9 7 0 0 16 11 2 2 44 9 0 55 0 52 22 0 0 74 29 0 7 20 10 0 37 0 33 13 0 0 46 39 11 0 6 3 0 97 24 0 130 0 116 59 0 0 33 70 0 0 39 10 42% 1.8% 74.6% 18.5% $\%$ 55.78 0 18.8 35.76 ∞ 53.74 ∞ 42% 14% 0.321 0.535 0.607 2.578 ∞ 0.538 0.631 $ 0.579$ ∞ <td>L T R U App Ped* L T 0 27 2 0 29 0 97 0 10 1 2 1 2 44 9 0 37 0 33 13 0 0 46 39 1 66 0 6 3 0 97 24 0 130 0 116 59 0 0 175 89 7 14 6.9% 74.6% 18.5% 56.3% 33.7% 0% 0 14 6.3% 0.54 1.4% 9.3% 0.54 1.4% 0.54 0.54 0.53 0.631 T<</td> 1.4% 0.4% 0.54 0.54 0.53 0.631 < | L T R U App Ped* L T 0 27 2 0 29 0 97 0 10 1 2 1 2 44 9 0 37 0 33 13 0 0 46 39 1 66 0 6 3 0 97 24 0 130 0 116 59 0 0 175 89 7 14 6.9% 74.6% 18.5% 56.3% 33.7% 0% 0 14 6.3% 0.54 1.4% 9.3% 0.54 1.4% 0.54 0.54 0.53 0.631 T< | L T R U App Ped* L T R U App Q < | L T R U App Ped* L T R U 0 27 2 0 29 0 16 11 2 1 37 0 2 44 9 0 55 0 52 22 0 0 74 29 0 16 34 0 0 6 3 0 9 0 130 0 116 59 0 0 39 10 4 6 16 0 6.9% 74.6% 18.5% 0% - 66.3% 3.7% % 55.4 6.4 3.9% 7.578 4.2% 8.3% 8.5% % 3.5% 1.4 14 14 0 0.321 0.55 0.67 - 0.578 0.61 - 0.70 0.438 0.542 0.613 < | L T R U App Ped* L C I S U App Ped* L C D <thd< th=""> <thd< th=""> <thd< th=""> <!--</td--><td>L T R U App Ped* L T R U App Ped* L T R U App Ped* 0 27 2 0 29 0 29 0 9 7 0 0 16 11 2 1 37 0 40 12 2 44 9 0 55 0 52 22 0 74 29 0 1 6 34 0 41 16 0 6 3 0 37 0 33 13 0 0 46 39 1 6 34 0 41 16 9 97 24 0 130 0 116 59 0 0 7.5 89 7.4 4.8 8.3% 8.3% 8.5% 8.5% 8.5% 8.5% 8.5% 8.5% 8.5% 8.5% 8.5% 8.5% 8.5% 8.5% 8.5% 8.5% 8.5% 8.5% 9.5% 9.5%<td>L T R U App Ped* L I Signal I <thi< th=""> I <</thi<></td><td>I T R U App Pede* I T R U App Ped* I T Q <</td><td>L T R U App Ped* L T R U App Ped* L T R U App 0 27 2 0 29 0 9 7 0 16 11 2 1 37 0 40 12 0 5 2 44 9 0 55 0 52 22 0 0 46 39 1 60 34 0 41 16 0 2 17 3 7 20 10 0 37 0 33 13 0 0 46 39 1 6 34 0 41 16 0 2 17 8 9 7 24 0 130 0 116 59 0 17 89 7 14 147 0 168 48 0 17 8 6.9% 74.6% 18.5% 0% - 66.3% 33.7% 1% 5 5 6 14 2.8% 2.8% 2.5% 0% - 0 0 0 0 0 0 0 0<td>L T R U App Pede* L T R U App Pede* L T R U 0 27 2 0 29 0 9 7 0 16 11 2 1 37 0 40 12 0 5 1 0 2 44 9 0 55 0 52 22 0 7 46 39 1 6 34 0 41 0 0 3 3 0 7 20 0 0 33 13 0 0 46 39 1 6 34 0 41 16 0 0 7 3 0 6.99 97 24 0 130 0 115 69 7 44 3 0 167 7 42% 8.3% 7.5% 168 48 0 17 8 0 1.95% 4.6% 155% 0.0 11.8 0.5%</td><td>L T R U App Ped* L T R U App P P R U App P 0 6 7 130 130 130</td><td>L T R U App Ped* L T R U App Ped* C</td></td></td></thd<></thd<></thd<> | L T R U App Ped* L T R U App Ped* L T R U App Ped* 0 27 2 0 29 0 29 0 9 7 0 0 16 11 2 1 37 0 40 12 2 44 9 0 55 0 52 22 0 74 29 0 1 6 34 0 41 16 0 6 3 0 37 0 33 13 0 0 46 39 1 6 34 0 41 16 9 97 24 0 130 0 116 59 0 0 7.5 89 7.4 4.8 8.3% 8.3% 8.5% 8.5% 8.5% 8.5% 8.5% 8.5% 8.5% 8.5% 8.5% 8.5% 8.5% 8.5% 8.5% 8.5% 8.5% 8.5% 9.5% 9.5% <td>L T R U App Ped* L I Signal I <thi< th=""> I <</thi<></td> <td>I T R U App Pede* I T R U App Ped* I T Q <</td> <td>L T R U App Ped* L T R U App Ped* L T R U App 0 27 2 0 29 0 9 7 0 16 11 2 1 37 0 40 12 0 5 2 44 9 0 55 0 52 22 0 0 46 39 1 60 34 0 41 16 0 2 17 3 7 20 10 0 37 0 33 13 0 0 46 39 1 6 34 0 41 16 0 2 17 8 9 7 24 0 130 0 116 59 0 17 89 7 14 147 0 168 48 0 17 8 6.9% 74.6% 18.5% 0% - 66.3% 33.7% 1% 5 5 6 14 2.8% 2.8% 2.5% 0% - 0 0 0 0 0 0 0 0<td>L T R U App Pede* L T R U App Pede* L T R U 0 27 2 0 29 0 9 7 0 16 11 2 1 37 0 40 12 0 5 1 0 2 44 9 0 55 0 52 22 0 7 46 39 1 6 34 0 41 0 0 3 3 0 7 20 0 0 33 13 0 0 46 39 1 6 34 0 41 16 0 0 7 3 0 6.99 97 24 0 130 0 115 69 7 44 3 0 167 7 42% 8.3% 7.5% 168 48 0 17 8 0 1.95% 4.6% 155% 0.0 11.8 0.5%</td><td>L T R U App Ped* L T R U App P P R U App P 0 6 7 130 130 130</td><td>L T R U App Ped* L T R U App Ped* C</td></td> | L T R U App Ped* L I Signal I <thi< th=""> I <</thi<> | I T R U App Pede* I T R U App Ped* I T Q < | L T R U App Ped* L T R U App Ped* L T R U App 0 27 2 0 29 0 9 7 0 16 11 2 1 37 0 40 12 0 5 2 44 9 0 55 0 52 22 0 0 46 39 1 60 34 0 41 16 0 2 17 3 7 20 10 0 37 0 33 13 0 0 46 39 1 6 34 0 41 16 0 2 17 8 9 7 24 0 130 0 116 59 0 17 89 7 14 147 0 168 48 0 17 8 6.9% 74.6% 18.5% 0% - 66.3% 33.7% 1% 5 5 6 14 2.8% 2.8% 2.5% 0% - 0 0 0 0 0 0 0 0 <td>L T R U App Pede* L T R U App Pede* L T R U 0 27 2 0 29 0 9 7 0 16 11 2 1 37 0 40 12 0 5 1 0 2 44 9 0 55 0 52 22 0 7 46 39 1 6 34 0 41 0 0 3 3 0 7 20 0 0 33 13 0 0 46 39 1 6 34 0 41 16 0 0 7 3 0 6.99 97 24 0 130 0 115 69 7 44 3 0 167 7 42% 8.3% 7.5% 168 48 0 17 8 0 1.95% 4.6% 155% 0.0 11.8 0.5%</td> <td>L T R U App Ped* L T R U App P P R U App P 0 6 7 130 130 130</td> <td>L T R U App Ped* L T R U App Ped* C</td> | L T R U App Pede* L T R U App Pede* L T R U 0 27 2 0 29 0 9 7 0 16 11 2 1 37 0 40 12 0 5 1 0 2 44 9 0 55 0 52 22 0 7 46 39 1 6 34 0 41 0 0 3 3 0 7 20 0 0 33 13 0 0 46 39 1 6 34 0 41 16 0 0 7 3 0 6.99 97 24 0 130 0 115 69 7 44 3 0 167 7 42% 8.3% 7.5% 168 48 0 17 8 0 1.95% 4.6% 155% 0.0 11.8 0.5% | L T R U App Ped* L T R U App P P R U App P 0 6 7 130 130 130 | L T R U App Ped* C |

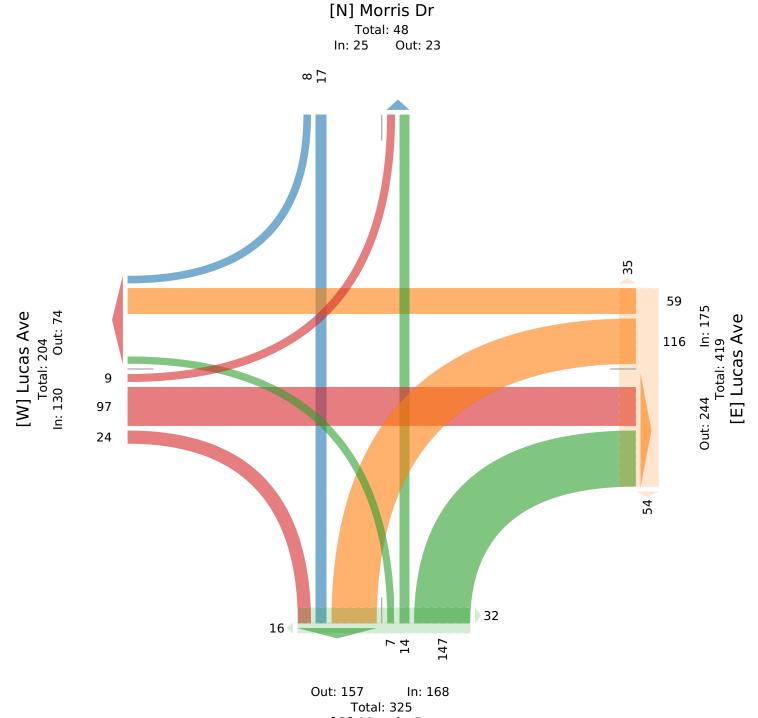
^{*}Pedestrians and Bicycles on Crosswalk. L: Left, R: Right, T: Thru, U: U-Turn

Thu Oct 19, 2023 AM Peak (8 AM - 9 AM) - Overall Peak Hour All Classes (Motorcycles, Lights, Single-Unit Trucks, Articulated Trucks, Buses, Pedestrians, Bicycles on Road, Bicycles on Crosswalk) All Movements ID: 1123786, Location: 48.479062, -123.367425, Site Code: TIN000993





Provided by: McElhanney Kamloops 710 Laval Crescent, Kamloops, BC, V2C5P3, CA



[S] Morris Dr

Morris Dr and Lucas Ave - TMC Thu Oct 19, 2023

PM Peak (2:45 PM - 3:45 PM) All Classes (Motorcycles, Lights, Single-Unit Trucks, Articulated Trucks, Buses, Pedestrians, Bicycles on Road, Bicycles on Crosswalk) All Movements



McElhanney

Provided by: McElhanney Kamloops 710 Laval Crescent, Kamloops, BC, V2C5P3, CA

ID: 1123786, Location: 48.479062, -123.367425, Site Code: TIN000993

0	Lucas A						Lucas A						Morris						Morris						
Direction	Eastbou	-					Westbo						Northb						Southb	bound					
Time	L	Т	R	U	Арр	Ped*	L	Т	R	U	Арр	Ped*	L	Т	R	U	Арр	Ped*	L	Т	R	U	Арр	Ped*	Int
2023-10-19 2:45PM	5	8	1	0	14	1	8	3	1	0	12	5	0	3	23	0	26	5	0	5	2	0	7	0	59
3:00PM	1	11	2	0	14	0	9	5	0	0	14	9	3	3	25	0	31	11	1	4	1	0	6	1	65
3:15PM	3	15	1	0	19	0	38	9	0	0	47	10	5	4	25	0	34	10	0	3	1	0	4	4	104
3:30PM	2	9	2	0	13	1	36	34	0	0	70	6	5	5	15	0	25	5	0	5	3	0	8	0	116
Total	11	43	6	0	60	2	91	51	1	0	143	30	13	15	88	0	116	31	1	17	7	0	25	5	344
% Approach	18.3%	71.7%	10.0%	0%	-	-	63.6%	35.7%	0.7%	0%	-	-	11.2%	12.9%	75.9%	0%	-	-	4.0%	68.0%	28.0%	0%	-	-	-
% Total	3.2%	12.5%	1.7%	0% 1	7.4%	-	26.5%	14.8%	0.3%	0%4	41.6%	-	3.8%	4.4%	25.6%	0%3	33.7%	-	0.3%	4.9%	2.0%	0%	7.3%	-	-
PHF	0.550	0.700	0.625	- (0.763	-	0.599	0.368	0.250	-	0.507	-	0.450	0.750	0.870	-	0.867	-	0.250	0.800	0.583	-	0.750	-	0.722
Motorcycles	0	0	0	0	0	-	0	0	0	0	0	-	0	0	0	0	0	-	0	0	0	0	0	-	0
% Motorcycles	0%	0%	0%	0%	0%	-	0%	0%	0%	0%	0%	-	0%	0%	0%	0%	0%	-	0%	0%	0% (0%	0%	-	0%
Lights	11	40	5	0	56	-	91	50	1	0	142	-	9	15	87	0	111	-	1	15	7	0	23	-	332
% Lights	100%	93.0%	83.3%	0% 9	3.3%	-	100%	98.0%	100%	0% 9	99.3%	-	69.2%	100%	98.9%	0% 9	95.7%	-	100%	88.2%	100%	0% 9	92.0%	-	96.5%
Single-Unit Trucks	0	0	0	0	0	-	0	0	0	0	0	-	0	0	0	0	0	-	0	0	0	0	0	-	0
% Single-Unit Trucks	0%	0%	0%	0%	0%	-	0%	0%	0%	0%	0%	-	0%	0%	0%	0%	0%	-	0%	0%	0% (0%	0%	-	0%
Articulated Trucks	0	0	0	0	0	-	0	0	0	0	0	-	0	0	0	0	0	-	0	0	0	0	0	-	0
% Articulated Trucks	0%	0%	0%	0%	0%	-	0%	0%	0%	0%	0%	-	0%	0%	0%	0%	0%	-	0%	0%	0% (0%	0%	-	0%
Buses	0	2	0	0	2	-	0	0	0	0	0	-	0	0	0	0	0	-	0	1	0	0	1	-	3
% Buses	0%	4.7%	0%	0%	3.3%	-	0%	0%	0%	0%	0%	-	0%	0%	0%	0%	0%	-	0%	5.9%	0% (0%	4.0%	-	0.9%
Bicycles on Road	0	1	1	0	2	-	0	1	0	0	1	-	4	0	1	0	5	-	0	1	0	0	1	-	9
% Bicycles on Road	0%	2.3%	16.7%	0%	3.3%	-	0%	2.0%	0%	0%	0.7%	-	30.8%	0%	1.1%	0%	4.3%	-	0%	5.9%	0% (0%	4.0%	-	2.6%
Pedestrians	-	-	-	-	-	2	-	-	-	-	-	30	-	-	-	-	-	28	-	-	-	-	-	5	
% Pedestrians	-	-	-	-	-	100%	-	-	-	-	-	100%	-	-	-	-	-	90.3%	-	-	-	-	- 1	100%	-
Bicycles on Crosswalk	-	-	-	-	-	0	-	-	-	-	-	0	-	-	-	-	-	3	-	-	-	-	-	0	
% Bicycles on Crosswalk	-	-	-	-	-	0%	-	-	-	-	-	0%	-	-	-	-	-	9.7%	-	-	-	-	-	0%	-

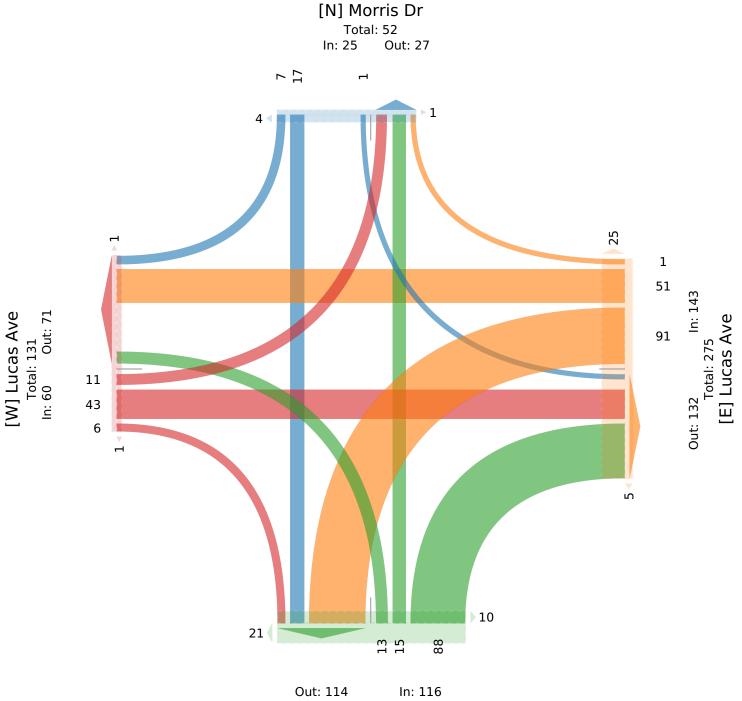
*Pedestrians and Bicycles on Crosswalk. L: Left, R: Right, T: Thru, U: U-Turn

Morris Dr and Lucas Ave - TMC Thu Oct 19, 2023 PM Peak (2:45 PM - 3:45 PM) All Classes (Motorcycles, Lights, Single-Unit Trucks, Articulated Trucks, Buses, Pedestrians, Bicycles on Road, Bicycles on Crosswalk) All Movements ID: 1123786, Location: 48.479062, -123.367425, Site Code: TIN000993





Provided by: McElhanney Kamloops 710 Laval Crescent, Kamloops, BC, V2C5P3, CA



Total: 230 [S] Morris Dr